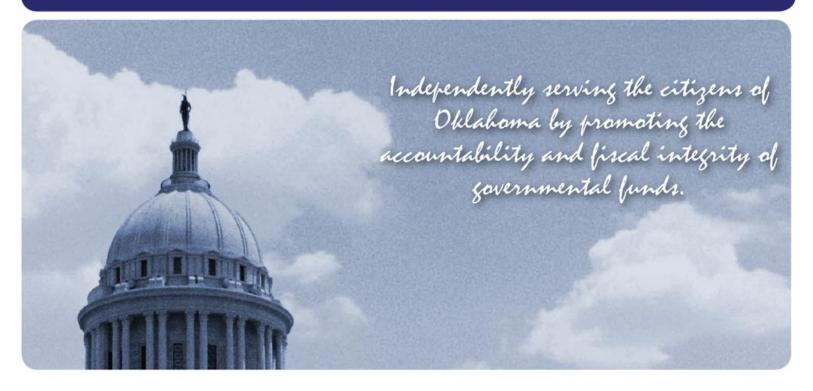
### **CONTRACT AUDIT**

# OKLAHOMA HORSE RACING COMMISSION AUDIT REPORT OF GAMING OPERATIONS WILL ROGERS DOWNS AND REMINGTON PARK

October 2013





Oklahoma State Auditor & Inspector Gary A. Jones, CPA, CFE OKLAHOMA HORSE RACING COMMISSION AUDIT REPORT OF GAMING OPERATIONS WILL ROGERS DOWNS AND REMINGTON PARK OCTOBER 2013

This publication, issued by the Oklahoma State Auditor and Inspector's Office as authorized by 74 O.S. § 212, has not been printed, but is available on the agency's website (<a href="www.sai.ok.gov">www.sai.ok.gov</a>) and in the Oklahoma Department of Libraries Publications Clearinghouse Digital Collection, pursuant to 74 O.S. § 3105.B.

.

### Oklahoma State Auditor & Inspector

2300 N. Lincoln Blvd. • State Capitol, Room 100 • Oklahoma City, OK 73105 • Phone: 405.521.3495 • Fax: 405.521.3426

November 15, 2013

#### TO THE MEMBERS OF THE OKLAHOMA HORSE RACING COMMISSION

Transmitted herewith is the Audit Report of Gaming Operations for Will Rogers Downs and Remington Park for the month of October 2013. The report is the result of our monitoring and data accumulation in accordance with the State Auditor and Inspector's contract with the Oklahoma Horse Racing Commission (OHRC) and Title 3A of the Oklahoma Statutes for Gaming.

The goal of the State Auditor and Inspector is to promote accountability and fiscal integrity in state and local government. Maintaining our independence as we provide this service to the taxpayers of Oklahoma is of utmost importance.

We wish to take this opportunity to express our appreciation for the assistance and cooperation extended to our Office during our engagement.

Sincerely,

Sony also

GARY A. JONES, CPA, CFE

OKLAHOMA STATE AUDITOR & INSPECTOR

#### **TABLE OF CONTENTS**

|  | PAGE |
|--|------|
| STATE AUDITOR AND INSPECTOR LETTER             | 4    |
| TOTAL GAMING REVENUE                           | 5    |
| COMPARISON OF PRIOR MONTH AND PRIOR YEAR MONTH | 6    |
| YEAR TO DATE GAMING TOTALS                     | 7    |
| WILL ROGERS DOWNS REVENUE                      | 8    |
| REMINGTON PARK REVENUE                         | 9    |
| PRIOR TWELVE MONTH GRAPH                       | 10   |

### Oklahoma State Auditor & Inspector

2300 N. Lincoln Blvd. • State Capitol, Room 100 • Oklahoma City, OK 73105 • Phone: 405.521.3495 • Fax: 405.521.3426

### TO THE MEMBERS OF THE OKLAHOMA HORSE RACING COMMISSION

We performed an audit in accordance with the OHRC Gaming Contract and Title 3A of the Oklahoma Statutes for Gaming. The information presented in this report is derived from gaming data obtained from the gaming vendors and licensees located at Will Rogers Downs and Remington Park for the month of October 2013.

Because our procedures do not constitute an audit conducted in accordance with generally accepted auditing standards, we do not express such an opinion on the information. This report relates only to this information and does not extend to any financial statements of the racetracks or racinos.

In planning and performing these procedures, we considered the internal control structure of the gaming departments; however, our procedures were substantially less in scope than the procedures we would have applied if we had been engaged to express an opinion on the internal controls. Accordingly, we do not express an opinion on their internal control structure.

Sincerely,

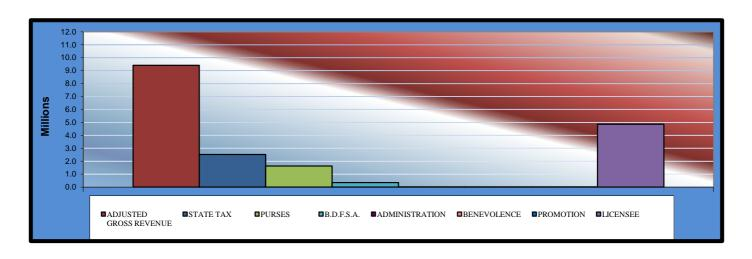
GARY A. JONES, CPA, CFE

OKLAHOMA STATE AUDITOR & INSPECTOR

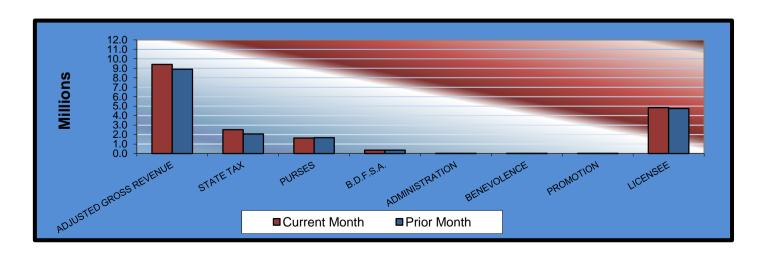
November 15, 2013

Sony a do

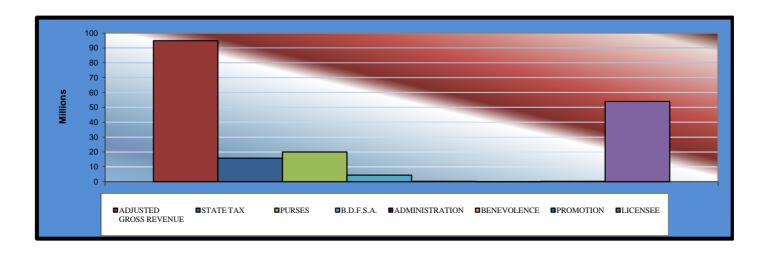
|                             | <u>TOTAL</u>   | WILL<br>ROGERS<br>DOWNS | REMINGTON<br>PARK |
|-----------------------------|----------------|-------------------------|-------------------|
| Gaming Days This Month      | 62             | 31                      | 31                |
| Opening Date                |                | 12/09/05                | 11/21/05          |
| Adjusted Gross Revenue      | \$9,408,600.49 | <u>\$1,490,610.76</u>   | \$7,917,989.73    |
| State Tax                   |                |                         |                   |
| Higher Education Trust Fund | 302,934.96     | 17,887.33               | 285,047.63        |
| Education Reform            | 2,221,523.04   | 131,173.75              | 2,090,349.29      |
| Purse Fund                  |                |                         |                   |
| <u>Purses</u>               |                |                         |                   |
| Thoroughbred                | 824,004.88     | 194,524.70              | 629,480.18        |
| Quarterhorse                | 716,118.12     | 178,090.72              | 538,027.40        |
| Paint & Appaloosa           | 89,862.07      | 19,787.86               | 70,074.21         |
| Breeding Development Fund   |                |                         |                   |
| Special Account             |                |                         |                   |
| Thoroughbred                | 166,000.94     | 23,477.12               | 142,523.82        |
| Quarterhorse                | 174,887.12     | 18,110.92               | 156,776.20        |
| Paint & Appaloosa           | 9,138.51       | 2,012.32                | 7,126.19          |
| <u>Administration</u>       |                |                         |                   |
| Thoroughbred                | 10,153.91      | 2,235.92                | 7,917.99          |
| Quarterhorse                | 9,138.51       | 2,012.32                | 7,126.19          |
| Paint & Appaloosa           | 1,015.39       | 223.59                  | 791.80            |
| <u>Benevolence</u>          |                |                         |                   |
| Thoroughbred                | 5,076.94       | 1,117.96                | 3,958.98          |
| Quarterhorse                | 4,569.26       | 1,006.16                | 3,563.10          |
| Paint & Appaloosa           | 507.70         | 111.80                  | 395.90            |
| <u>Promotions</u>           |                |                         |                   |
| Thoroughbred                | 10,153.91      | 2,235.92                | 7,917.99          |
| Quarterhorse                | 9,138.51       | 2,012.32                | 7,126.19          |
| Paint & Appaloosa           | 1,015.39       | 223.59                  | 791.80            |
| Licensee                    | \$4,853,361.33 | \$894,366.46            | \$3,958,994.87    |



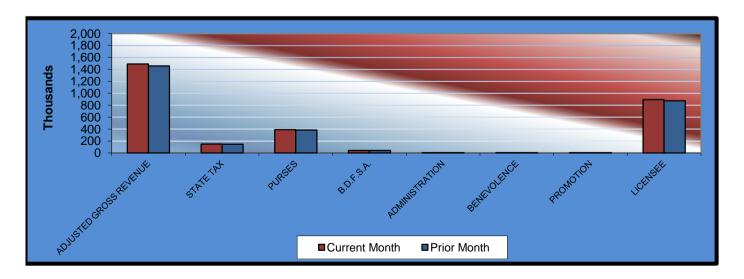
| Gaming Days<br>Opening Date | <u>TOTAL</u><br>62 | PRIOR<br>MONTH<br>60 | %<br><u>CHANGE</u><br>3.33% | PRIOR<br><u>YEAR</u><br>62 | %<br>CHANGE<br>0.00% |
|-----------------------------|--------------------|----------------------|-----------------------------|----------------------------|----------------------|
| Adjusted Gross Revenue      | \$9,408,600.49     | \$8,902,428.66       | 5.69%                       | \$9,042,547.29             | 4.05%                |
| State Tax                   |                    |                      |                             |                            |                      |
| Higher Education Trust Fund | 302,934.96         | 247,081.84           | 22.61%                      | 292,406.32                 | 3.60%                |
| Education Reform            | 2,221,523.04       | 1,811,933.53         | 22.61%                      | 2,144,313.00               | 3.60%                |
| Purse Fund                  |                    |                      |                             |                            |                      |
| Purses                      |                    |                      |                             |                            |                      |
| Thoroughbred                | 824,004.88         | 845,734.69           | -2.57%                      | 787,999.48                 | 4.57%                |
| Quarterhorse                | 716,118.12         | 734,440.04           | -2.49%                      | 683,568.98                 | 4.76%                |
| Paint & Appaloosa           | 89,862.07          | 92,320.66            | -2.66%                      | 86,134.03                  | 4.33%                |
| Breeding Development Fund   |                    |                      |                             |                            |                      |
| Special Account             |                    |                      |                             |                            |                      |
| Thoroughbred                | 166,000.94         | 171,357.21           | -3.13%                      | 160,934.81                 | 3.15%                |
| Quarterhorse                | 174,887.12         | 180,942.67           | -3.35%                      | 170,471.90                 | 2.59%                |
| Paint & Appaloosa           | 9,138.51           | 9,388.54             | -2.66%                      | 8,759.40                   | 4.33%                |
| <u>Administration</u>       |                    |                      |                             |                            |                      |
| Thoroughbred                | 10,153.91          | 10,431.71            | -2.66%                      | 9,732.66                   | 4.33%                |
| Quarterhorse                | 9,138.51           | 9,388.54             | -2.66%                      | 8,759.40                   | 4.33%                |
| Paint & Appaloosa           | 1,015.39           | 1,043.17             | -2.66%                      | 973.27                     | 4.33%                |
| <u>Benevolence</u>          |                    |                      |                             |                            |                      |
| Thoroughbred                | 5,076.94           | 5,215.86             | -2.66%                      | 4,866.32                   | 4.33%                |
| Quarterhorse                | 4,569.26           | 4,694.26             | -2.66%                      | 4,379.69                   | 4.33%                |
| Paint & Appaloosa           | 507.70             | 521.58               | -2.66%                      | 486.63                     | 4.33%                |
| <u>Promotions</u>           |                    |                      |                             |                            |                      |
| Thoroughbred                | 10,153.91          | 10,431.71            | -2.66%                      | 9,732.66                   | 4.33%                |
| Quarterhorse                | 9,138.51           | 9,388.54             | -2.66%                      | 8,759.40                   | 4.33%                |
| Paint & Appaloosa           | 1,015.39           | 1,043.17             | -2.66%                      | 973.27                     | 4.33%                |
| Licensee                    | \$4,853,361.33     | \$4,757,070.94       | 2.02%                       | \$4,659,296.07             | 4.17%                |



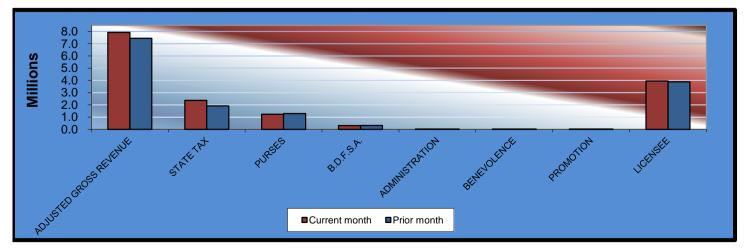
| Gaming Days This Year<br>Opening Date | <b>TOTAL</b><br>608   | WILL<br>ROGERS<br>DOWNS<br>304<br>12/09/05 | REMINGTON PARK 304 11/21/05 |
|---------------------------------------|-----------------------|--|-----------------------------|
| Adjusted Gross Revenue                | \$94,841,900.89       | <u>\$15,878,785.80</u>                     | \$78,963,115.09             |
| State Tax                             |                       |  |                             |
| Higher Education Trust Fund           | 1,893,217.58          | 190,545.42                                 | 1,702,672.16                |
| Education Reform                      | 13,883,595.51         | 1,397,333.14                               | 12,486,262.37               |
| Purse Fund                            |                       |  |                             |
| <u>Purses</u>                         |                       |  |                             |
| Thoroughbred                          | 10,119,749.18         | 1,854,681.53                               | 8,265,067.65                |
| Quarterhorse                          | 8,762,286.60          | 1,697,992.93                               | 7,064,293.67                |
| Paint & Appaloosa                     | 1,108,739.45          | 188,665.88                                 | 920,073.57                  |
| Breeding Development Fund             |                       |  |                             |
| Special Account                       |                       |  |                             |
| Thoroughbred                          | 2,095,176.97          | 223,840.89                                 | 1,871,336.08                |
| Quarterhorse                          | 2,231,146.92          | 172,677.24                                 | 2,058,469.68                |
| Paint & Appaloosa                     | 112,753.19            | 19,186.36                                  | 93,566.83                   |
| Administration                        | 405.004.00            | 04.040.40                                  | 400 000 44                  |
| Thoroughbred                          | 125,281.29            | 21,318.18                                  | 103,963.11                  |
| Quarterhorse                          | 112,753.19            | 19,186.36                                  | 93,566.83                   |
| Paint & Appaloosa                     | 12,528.13             | 2,131.82                                   | 10,396.31                   |
| Benevolence                           | 60.640.64             | 10.650.11                                  | E4 004 E0                   |
| Thoroughbred                          | 62,640.64             | 10,659.11                                  | 51,981.53                   |
| Quarterhorse                          | 56,376.55<br>6,264.06 | 9,593.17<br>1,065.92                       | 46,783.38                   |
| Paint & Appaloosa                     | 0,204.00              | 1,000.92                                   | 5,198.14                    |
| <u>Promotions</u><br>Thoroughbred     | 125,281.29            | 21,318.18                                  | 103,963.11                  |
| Quarterhorse                          | 112,753.19            | 19,186.36                                  | 93,566.83                   |
| Paint & Appaloosa                     | 12,528.13             | 2,131.82                                   | 10,396.31                   |
| Licensee                              | \$54,008,829.02       | \$10,027,271.49                            | \$43,981,557.53             |

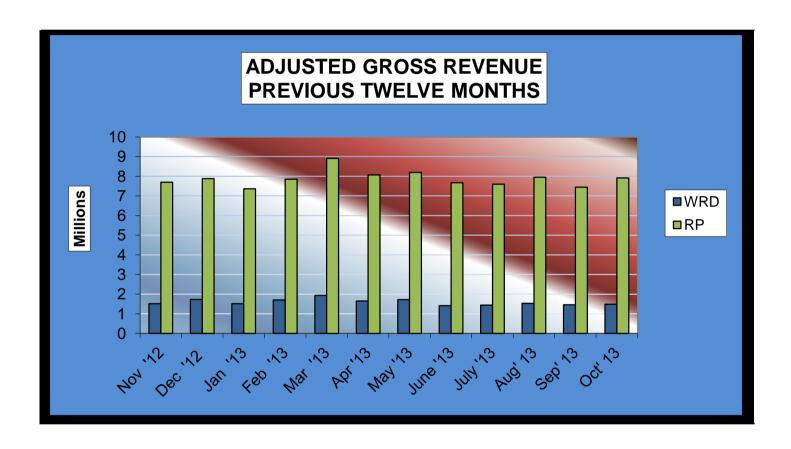


| Will Rogers Downs           | CURRENT<br>MONTH   | PRIOR<br>MONTH | %<br>CHANGE | October<br>2012 | %<br>CHANGE |
|-----------------------------|--------------------|----------------|-------------|-----------------|-------------|
| Gaming Days<br>Opening Date | 31<br>12/09/05     | 30             | 3.33%       | 31              | 0.00%       |
| Adjusted Gross Revenue      | \$<br>1,490,610.76 | \$1,458,987.05 | 2.17%       | \$1,266,937.98  | 17.65%      |
| State Tax                   |                    |                |             |                 |             |
| Higher Education Trust Fund | 17,887.33          | 17,507.84      | 2.17%       | 15,203.26       | 17.65%      |
| Education Reform            | 131,173.75         | 128,390.86     | 2.17%       | 111,490.54      | 17.65%      |
| Purse Fund                  |                    |                |             |                 |             |
| <u>Purses</u>               |                    |                |             |                 |             |
| Thoroughbred                | 194,524.70         | 190,397.81     | 2.17%       | 165,335.41      | 17.65%      |
| Quarterhorse                | 178,090.72         | 174,312.48     | 2.17%       | 151,367.42      | 17.65%      |
| Paint & Appaloosa           | 19,787.86          | 19,368.06      | 2.17%       | 16,818.60       | 17.65%      |
| Breeding Development Fund   |                    |                |             |                 |             |
| Special Account             |                    |                |             |                 |             |
| Thoroughbred                | 23,477.12          | 22,979.05      | 2.17%       | 19,954.27       | 17.65%      |
| Quarterhorse                | 18,110.92          | 17,726.69      | 2.17%       | 15,393.30       | 17.65%      |
| Paint & Appaloosa           | 2,012.32           | 1,969.63       | 2.17%       | 1,710.37        | 17.65%      |
| <u>Administration</u>       |                    |                |             |                 |             |
| Thoroughbred                | 2,235.92           | 2,188.48       | 2.17%       | 1,900.41        | 17.65%      |
| Quarterhorse                | 2,012.32           | 1,969.63       | 2.17%       | 1,710.37        | 17.65%      |
| Paint & Appaloosa           | 223.59             | 218.85         | 2.17%       | 190.04          | 17.65%      |
| <u>Benevolence</u>          |                    |                |             |                 |             |
| Thoroughbred                | 1,117.96           | 1,094.24       | 2.17%       | 950.19          | 17.66%      |
| Quarterhorse                | 1,006.16           | 984.82         | 2.17%       | 855.18          | 17.65%      |
| Paint & Appaloosa           | 111.80             | 109.42         | 2.18%       | 95.02           | 17.66%      |
| <u>Promotions</u>           |                    |                |             |                 |             |
| Thoroughbred                | 2,235.92           | 2,188.48       | 2.17%       | 1,900.41        | 17.65%      |
| Quarterhorse                | 2,012.32           | 1,969.63       | 2.17%       | 1,710.37        | 17.65%      |
| Paint & Appaloosa           | 223.59             | 218.85         | 2.17%       | 190.04          | 17.65%      |
| Licensee                    | \$<br>894,366.46   | \$875,392.23   | 2.17%       | \$760,162.78    | 17.65%      |



| Remington Park              | CURRENT<br>MONTH | PRIOR<br>MONTH | %<br>CHANGE | October<br>2012 | %<br>CHANGE |
|-----------------------------|------------------|----------------|-------------|-----------------|-------------|
| Gaming Days                 | 31               | 30             | 3.33%       | 31              | 0.00%       |
| Opening Date                | 11/21/05         |                |             |                 |             |
| Adjusted Gross Revenue      | 7,917,989.73     | 7,443,441.61   | 6.38%       | \$7,775,609.31  | 1.83%       |
| Adjusted Gross Revende      | 7,517,500.70     | 7,440,441.01   | 0.0070      | ψ1,110,000.01   | 1.0070      |
| State Tax                   |                  |                |             |                 |             |
| Higher Education Trust Fund | 285,047.63       | 229,574.00     | 24.16%      | 277,203.06      | 2.83%       |
| Education Reform            | 2,090,349.29     | 1,683,542.67   | 24.16%      | 2,032,822.46    | 2.83%       |
| Purse Fund                  |                  |                |             |                 |             |
| <u>Purses</u>               |                  |                |             |                 |             |
| Thoroughbred                | 629,480.18       | 655,336.88     | -3.95%      | 622,664.07      | 1.09%       |
| Quarterhorse                | 538,027.40       | 560,127.56     | -3.95%      | 532,201.56      | 1.09%       |
| Paint & Appaloosa           | 70,074.21        | 72,952.60      | -3.95%      | 69,315.43       | 1.09%       |
| Breeding Development Fund   |                  |                |             |                 |             |
| Special Account             |                  |                |             |                 |             |
| Thoroughbred                | 142,523.82       | 148,378.16     | -3.95%      | 140,980.54      | 1.09%       |
| Quarterhorse                | 156,776.20       | 163,215.98     | -3.95%      | 155,078.60      | 1.09%       |
| Paint & Appaloosa           | 7,126.19         | 7,418.91       | -3.95%      | 7,049.03        | 1.09%       |
| <u>Administration</u>       |                  |                |             |                 |             |
| Thoroughbred                | 7,917.99         | 8,243.23       | -3.95%      | 7,832.25        | 1.09%       |
| Quarterhorse                | 7,126.19         | 7,418.91       | -3.95%      | 7,049.03        | 1.09%       |
| Paint & Appaloosa           | 791.80           | 824.32         | -3.95%      | 783.23          | 1.09%       |
| <u>Benevolence</u>          |                  |                |             |                 |             |
| Thoroughbred                | 3,958.98         | 4,121.62       | -3.95%      | 3,916.13        | 1.09%       |
| Quarterhorse                | 3,563.10         | 3,709.44       | -3.95%      | 3,524.51        | 1.09%       |
| Paint & Appaloosa           | 395.90           | 412.16         | -3.95%      | 391.61          | 1.10%       |
| <u>Promotions</u>           |                  |                |             |                 |             |
| Thoroughbred                | 7,917.99         | 8,243.23       | -3.95%      | 7,832.25        | 1.09%       |
| Quarterhorse                | 7,126.19         | 7,418.91       | -3.95%      | 7,049.03        | 1.09%       |
| Paint & Appaloosa           | 791.80           | 824.32         | -3.95%      | 783.23          | 1.09%       |
| Licensee                    | 3,958,994.87     | 3,881,678.71   | 1.99%       | \$3,899,133.29  | 1.54%       |







OFFICE OF THE STATE AUDITOR & INSPECTOR 2300 N. LINCOLN BOULEVARD, ROOM 100 OKLAHOMA CITY, OK 73105-4896

WWW.SAI.OK.GOV